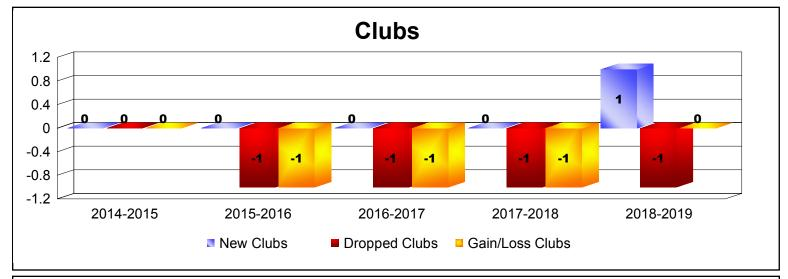
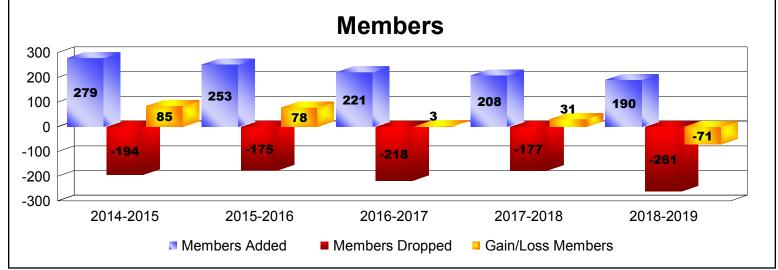
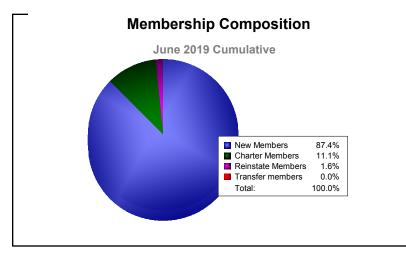
District 332 D

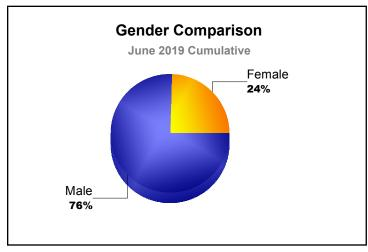
As of June 2019 Cumulative

Year	New Clubs	Dropped Clubs	Gain/ Loss Clubs	New Members	Charter Members	Reinstate Members	Transfer Members	Total Member Added	Total Members Dropped	Gain/ Loss Members
2014-2015	0	0	0	272	0	2	5	279	-194	85
2015-2016	0	-1	-1	248	0	3	2	253	-175	78
2016-2017	0	-1	-1	202	0	3	16	221	-218	3
2017-2018	0	-1	-1	201	0	7	0	208	-177	31
2018-2019	1	-1	0	166	21	3	0	190	-261	-71
Average	0	-1	-1	218	4	4	5	230	-205	25









MBR0065 Page 1 of 1 10/3/2019 3:09:05PM